Dual antiplatelet therapy duration after coronary stenting in clinical practice: results of an EAPCI survey

Marco Valgimigli^{1*}, MD, PhD; Francesco Costa¹, MD; Robert Byrne², MD; Michael Haude³, MD; Andreas Baumbach⁴, MD; Stephan Windecker⁵, MD, PhD

1. Thoraxcenter, Erasmus Medical Center, Rotterdam, The Netherlands; 2. Deutsches Herzzentrum München, Technische Universität München, Munich, Germany; 3. Medical Clinic I, Städtische Kliniken Neuss, Lukaskrankenhaus GmbH, Neuss, Germany; 4. Bristol Heart Institute, University Hospital Bristol, Bristol, United Kingdom; 5. Department of Cardiology, Bern University Hospital, Bern, Switzerland

This paper also includes accompanying supplementary data published online at: http://www.pcronline.com/eurointervention/84th issue/11

KEYWORDS

- acute coronary syndrome
- clopidogrel
- dual antiplatelet therapy (DAPT)
- drug-eluting stent
- stable coronary artery disease

Abstract

Aims: Our aim was to report on a survey initiated by the European Association of Percutaneous Cardiovascular Interventions (EAPCI) concerning opinion on the evidence relating to dual antiplatelet therapy (DAPT) duration after coronary stenting.

Methods and results: Results from three randomised clinical trials were scheduled to be presented at the American Heart Association Scientific Sessions 2014 (AHA 2014). A web-based survey was distributed to all individuals registered in the EuroIntervention mailing list (n=15,200) both before and after AHA 2014. A total of 1,134 physicians responded to the first (i.e., before AHA 2014) and 542 to the second (i.e., after AHA 2014) survey. The majority of respondents interpreted trial results consistent with a substantial equipoise regarding the benefits and risks of an extended versus a standard DAPT strategy. Two respondents out of ten believed extended DAPT should be implemented in selected patients. After AHA 2014, 46.1% of participants expressed uncertainty about the available evidence on DAPT duration, and 40.0% the need for clinical guidance.

Conclusions: This EAPCI survey highlights considerable uncertainty within the medical community with regard to the optimal duration of DAPT after coronary stenting in the light of recent reported trial results. Updated recommendations for practising physicians to guide treatment decisions in routine clinical practice should be provided by international societies.

^{*}Corresponding author: Thoraxcenter, Ba 587, Erasmus MC, 's-Gravensdijkwal 230, 3015 CE Rotterdam, The Netherlands. E-mail: m.valgimigli@erasmusmc.nl

Introduction

The importance of dual antiplatelet therapy (DAPT) in patients with acute coronary syndromes and after coronary stent implantation has been substantiated in numerous trials^{1,2} and has also been endorsed by international guidelines^{3,4}. However, the optimal duration of DAPT after coronary stenting, which maximises the benefits in terms of ischaemic protection and minimises the risks in terms of bleeding, remains unclear.

Editorial, see page 15

Between 2010 and 2014 results have been reported from a number of randomised clinical trials comparing different DAPT duration regimens after coronary stent implantation⁵. Data from these studies failed to show clear evidence of benefit in terms of ischaemic events, in prolonging DAPT beyond one year. Moreover, a DAPT regimen shorter than 12 months was shown to be safer than the currently recommended 12-month DAPT duration⁶. During the American Heart Association Scientific Sessions 2014 (AHA 2014), results from three additional clinical trials investigating the optimal DAPT duration after stenting in an aggregate of approximately 20,000 randomised patients – DAPT, ISAR-SAFE and ITALIC⁷⁻⁹ – were reported for the first time.

In the light of the anticipated impact of the data from these three trials on clinical practice, the European Association of Percutaneous Coronary Interventions (EAPCI) sought to assess the opinions of the scientific community concerning DAPT duration both before and after AHA 2014. To do this, the association undertook a voluntary web-based survey of the community regarding opinions on DAPT duration after coronary stenting. The current manuscript is a summary of the results.

Methods

This survey initiative was designed to address three major domains concerning DAPT duration: i) clinical practice regarding DAPT duration based on the evidence available before AHA 2014; ii) the expectations of and the reactions to the results of DAPT⁷, ISAR-SAFE⁸ and ITALIC⁹, whose primary findings were presented for the first time during AHA 2014; and iii) the anticipated impact of this new evidence on clinical practice according to the opinion of practising physicians. Accordingly, this survey was built into two sets of questions, distributed before and after the AHA 2014 congress.

The questions included were drafted by the EAPCI Scientific Document Committee and subsequently approved by the EAPCI board. The survey was undertaken using a free web-based survey tool (SurveyMonkey, Palo Alto, CA, USA) and comprised multiple choice questions, including the possibility of adding further comments if required. It was not mandatory to reply to the entire survey. The sample population comprised the mailing list of EuroIntervention – the official journal of the EAPCI. Overall, a total of 15,200 individuals were invited to participate. The invitation to the first part of the survey was sent on the 30th October 2014 and a reminder was sent on the 7th November 2014. For the second part of the survey, the invitation was sent on the 2nd February 2015 and a reminder on the 9th February 2015.

Results

RESPONDENT CHARACTERISTICS

Of the 15,200 invitations sent, a total of 1,134 (7.5%) and 542 (3.6%) physicians responded to the first and the second part of the survey, respectively. Among those, 884 (78%) for the first and 415 (76.6%) for the second part of the survey provided personal and professional information with respect to age, medical and institutional qualification, and geographic region of practice (Online appendix). The characteristics of the respondents are detailed in **Table 1**. Participation in the survey was global, with the majority of respondents being European (65.1% for the first and 71.5% for the second part of the survey) (Table 1, Online Figure 1). The majority of participants were interventional cardiologists at various career stages (87.4% and 90.3%, respectively), followed by cardiologists in training (5.8% and 4.6%, respectively) and non-interventional cardiologists (5.7% and 4.1%, respectively). A minority of responders declared professional qualifications other than cardiological ones (1.2% and 1%, respectively) (Table 1). About half of participants worked in an academic environment, while the remaining 50% were affiliated to non-university-based centres or private institutions (Table 1). The mean age of respondents was 45 years.

DECLARED CLINICAL PRACTICE OF RESPONDENTS CONCERNING DAPT DURATION BEFORE AHA 2014

The main findings of this part of the survey are shown in **Online Table 1**. The majority (53.2%) of respondents indicated a recommendation for a 12-month DAPT duration in all patients treated with drug-eluting stents (DES); one quarter (23.5%) selected

Table 1. Respondent characteristics.

	Survey before AHA (n= 884)	Survey after AHA (n=415)			
Age	45.0	46.2			
Country of work					
Europe	65.1%	71.5%			
North America	8.0%	9.1%			
South America	8.4%	8.4%			
Asia	13.9%	4.9%			
Africa	3.9%	4.2%			
Australia	0.7%	1.9%			
Professional figure					
Interventional cardiologist (>10 years of experience)	49.8%	56.6%			
Interventional cardiologist (>5 years of experience)	20.7%	17.3%			
Interventional cardiologist (<5 years of experience)	16.9%	16.4%			
Cardiologist in training	5.8%	4.6%			
Non-interventional cardiologist	5.7%	4.1%			
Other	1.2%	1.0%			
Type of practice					
University hospital	49.3%	53.7%			
Non-academic public hospital	31.5%	29.6%			
Private institution	19.3%	21.2%			

a six-month regimen in patients presenting with stable disease and a 12-month regimen for ACS patients; 10.3% routinely prolonged DAPT beyond one year. Three quarters of respondents declared that they take both ischaemic and bleeding risk into consideration when prescribing DAPT. History of stent thrombosis (86%), stenting of the left main or proximal left anterior descending coronary artery (79.7%) and stable versus unstable presentation (74.8%) were the covariates most frequently used in practice to weigh the ischaemic risk (Figure 1). On the other hand, previous bleeding (82.5%), age (76.4%) and renal function (65.3%) have more frequently been identified as important to forecast bleeding (Figure 2). This clinical and/or angiographic set of key covariates used to predict ischaemic or bleeding risk was consistent across institution characteristics (i.e., academic or not academic) and medical qualification/experience (i.e., interventional cardiologist with more than 10 years of experience vs. others, or cardiologist in training vs. others).

With respect to changes to the initially prescribed treatment, 36% of participants reported weighing the occurrence of minor or nuisance bleeding while on DAPT in the decision making on DAPT duration after its prescription, whereas the majority declared adhering to the originally prescribed DAPT duration.

The belief that first-generation DES are more thrombogenic than newer-generation devices and as such require long-term DAPT was widely held (93.5%). However, 54.8% of participants thought that there are still insufficient data to conclude that vulnerability to short DAPT is stent-specific within the class of newer-generation DES. The majority agreed that six-month DAPT is a safe pharmacological strategy after implantation of newer-generation DES, but expressed a need for more clinical data, particularly if a duration shorter than six months is to be recommended, for example after implantation of new-generation non-polymeric DES. The majority also stated that there are insufficient data to draw conclusions on the optimal DAPT duration regimen after bioresorbable everolimus vascular scaffold implantation.

Respondents generally agreed that long-term DAPT exerts protective effects well beyond the prevention of stent-related ischaemic recurrences.

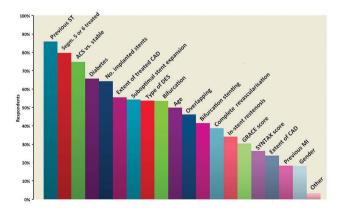


Figure 1. Please select which of the following variables or scores you generally use to weigh the ischaemic risk after DES implantation (multiple answers allowed).

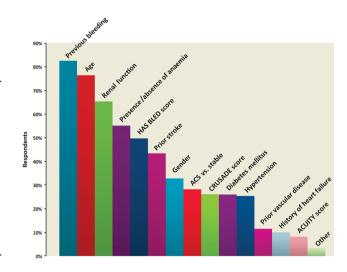


Figure 2. Please select which of the following variables or scores you generally use to weigh the bleeding risk after DES implantation (multiple answers allowed).

In patients deemed at high risk of bleeding, six responders out of ten (with a gradient noted across professional activity, 75% non-interventional cardiologists and 55% cardiologists in training) would prefer to implant bare metal stents followed by 30-day DAPT.

ANTICIPATION AND INTERPRETATION OF TRIAL RESULTS PRESENTED AT AHA 2014

Before AHA 2014, 41.4% of respondents believed that the evidence guiding DAPT duration in patients receiving DES was average, and 22.8% asserted that it was confusing. The expectations for the upcoming trials were aligned to the results of previous randomised studies available at that time. Indeed, 72.6% expected the DAPT trial not to show the superiority of 30-month vs. 12-month DAPT and 85% expected ISAR-SAFE to show non-inferiority of a sixmonth DAPT strategy as compared to a 12-month strategy (**Online Table 1**).

In relation to the DAPT trial, following AHA 2014, 48.5% of respondents interpreted the results of the trial as showing substantial remaining equipoise between the two treatment strategies (i.e., extended duration [30 months] vs. standard duration [12 months]) in terms of efficacy and safety. Against this, 28.4% responded that a standard 12-month DAPT duration remained the preferred clinical strategy (Figure 3), 23.1% reported that that they were convinced of the superiority of 30-month DAPT duration, and 6.1% believed that it should become the new standard of care. These results were consistent across geographic regions. The reasons reported for not adopting the extended duration used in the DAPT trial as a new standard of care were: concern regarding bleeding risk for 75.4% of respondents, the use of a high proportion of early-generation DES in the trial for 55.4% of respondents, concern about the higher mortality observed in the 30-month group for 41.6% of respondents, limited use of new P2Y₁₂ inhibitors for 29.1% of respondents, and

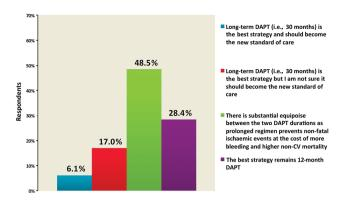


Figure 3. What is your interpretation of the results of the DAPT trial which were presented at AHA and simultaneously published in the New England Journal of Medicine?

the highly selected patient population for 34.2% of respondents, and/or concerns regarding the reproducibility of these results in clinical practice outside trials for 24.6% of respondents (**Figure 4**).

The excess of non-cardiovascular mortality observed in the extended duration treatment arm of the DAPT trial was interpreted as a finding which raises concerns by 32.2% of respondents, while 33.8% would like to know more about this issue (**Figure 5**). The benefit in terms of reduction of stent thrombosis was related to first-generation DES use in the view of 35% of the respondents, while 30.6% thought that it was not applicable to current practice with new-generation DES, whereas 23.8% thought that this benefit applied to all stent types (**Figure 6**).

Evaluating the results of all three studies presented during AHA 2014 in aggregate, 44.4% of respondents believed that the results were compatible with both the possible benefit of long-term DAPT and also the feasibility of stopping therapy early if needed **(Figure 7)**; 22.7% of respondents did not declare a clear opinion and 20.1% found the results contradictory and/or confusing.

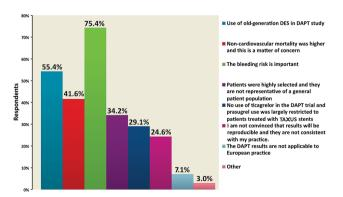


Figure 4. What is/are the reason(s) behind your belief that 30-month DAPT should not become the new standard of care after DAPT trial (multiple answers allowed).

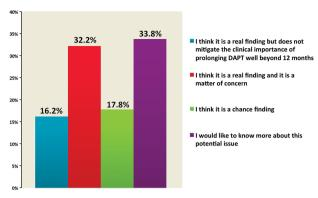


Figure 5. What is your interpretation of the mortality findings in the DAPT trial (i.e., excess of non-cardiovascular mortality in the 30-month DAPT group)?

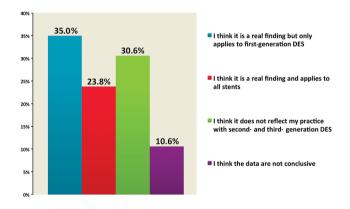


Figure 6. What is your interpretation of the stent thrombosis findings in the DAPT trial (i.e., lower risk of ST with prolonged DAPT irrespective of stent type)?

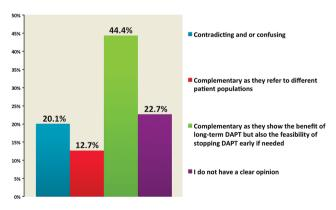


Figure 7. How do you find the results of the DAPT trial as compared to the ISAR-SAFE and ITALIC/ITALIC+ trials?

PRACTICE AFTER THE DAPT, ISAR-SAFE AND ITALIC TRIALS

The main findings of this part of the survey are shown in **Online Table 2**. The majority of respondents (58.1%) indicated that DAPT duration should be individualised, i.e., prolonged in selected patients

and shortened in selected patients, as opposed to a 12-month DAPT regimen in all, whereas 12.5% believed that practice and recommendations should not change after the new evidence provided at AHA 2014. Forty percent of respondents believed that a prolonged therapy, beyond one year, should be limited to less than 10% of the patient population; whereas 34% of respondents would treat 10 to 30% of their patients with this strategy (**Online Table 2**).

Comparing the answers to the parts of the survey delivered before and after AHA, a uniform 12-month DAPT duration in all patients was less frequently selected after AHA 2014 (37.3% before vs. 22.9% after).

The most frequently preferred therapeutic options were: 1) sixmonth DAPT in stable and 12-month DAPT in ACS patients (24.8% before AHA vs. 29.4% after AHA), 2) DAPT beyond one year in a sizeable proportion of patients (7.4% before AHA vs. 13.0% after AHA), 3) a tailored DAPT duration for individual patients based on ischaemic and/or bleeding risk (9.7% before AHA vs. 16.2% after AHA) (Figure 8). After AHA 2014, the evidence that prolonged DAPT protects against non-stent-related events (64.5% before AHA vs. 71.8% after AHA) was regarded as more compelling than before (Figure 9).

In contrast with the opinions expressed before AHA 2014, after the meeting the quality of evidence on DAPT duration in DES recipients was interpreted as "average" by 27.4% of the respondents (as compared to 41.4% of responders before AHA), whereas the majority regarded it as confusing (22.8% before AHA vs. 46.1% after AHA) (Figure 10).

Overall, 40% of participants called for a change in the guidelines regarding DAPT duration (**Online Table 2**): the majority of cardiologists working in an academic environment responded in support of a formal change in guidelines supporting practice around DAPT duration, whereas the opposite was voiced by the majority of non-academic cardiologists. When asked about how guidelines should change based on the new evidence, 72% of respondents thought

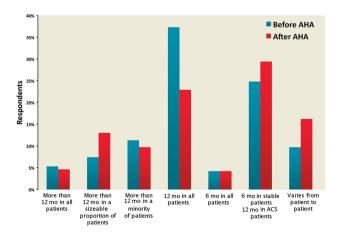


Figure 8. Comparison of the answers to the question "For how long do you generally prescribe DAPT after DES implantation in patients not requiring oral anticoagulation?" before and after AHA.

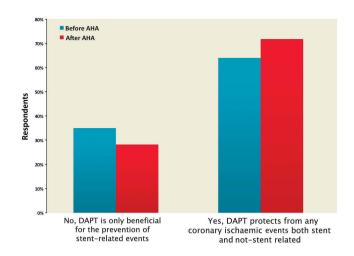


Figure 9. Comparison of the answers to the question "Do you think prolonged DAPT is beneficial for the prevention of ischaemic events, which are not stent-related?" before and after AHA.

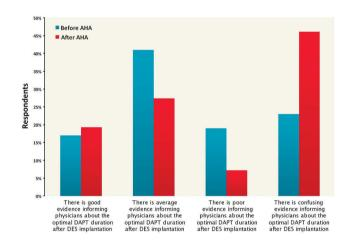


Figure 10. Comparison of the answers to the question "How do you judge the evidence regarding DAPT duration after DES implantation?" before and after AHA.

that guidelines should more proactively recommend an individualised therapy in different patient populations (**Online Table 2**).

Finally, 54.7% of participants believed that new randomised trials testing individualised therapy duration based on ischaemic and bleeding risk are needed, 35.6% expressed the need for trials comparing conventional DAPT versus a $P2Y_{12}$ inhibitor alone long-term treatment strategy, whereas 34.8% solicited a consensus statement based on the evidence available **(Online Table 2)**. The "other" option was selected by a few calling for new "real-world" prospective registries (two respondents), new randomised trials including potent $P2Y_{12}$ inhibitors (two respondents), new-generation DES (one respondent) or the implementation of intravascular imaging in decision making (one respondent).

INTERPRETATION OF THE SURVEY RESULTS

The main findings of the EAPCI survey on DAPT duration can be summarised as follows:

- Before AHA 2014, the practice most commonly recommended was 12-month DAPT duration after DES implantation, whereas only one responder out of ten declared a clinical practice consistent with routine DAPT duration beyond one year after stent implantation.
- After AHA 2014, most respondents did not report extended DAPT duration of up to 30 months as representing the preferred approach in comparison with a 12-month treatment duration, and fewer than two responders out of ten believed that this should become the new standard of care.
- After AHA 2014, the evidence regarding DAPT duration was more frequently interpreted as confusing.
- The majority of respondents reported that DAPT should be prolonged or shortened in selected patients according to both ischaemic and bleeding risks and that future guidelines should more proactively recommend strategies in this direction.
- The results of the survey indicate that following the data presented at AHA 2014 considerable confusion exists regarding the optimal duration of DAPT after coronary stenting. The community needs guidance on how DAPT should be individualised and this largely reflects the lack of coordination across DAPT studies performed so far. Many meta-analyses on this topic already exist based on aggregate data, reaching inconsistent conclusions depending on different study selection and methods of analysis. Hence, a collaborative effort among all principal investigators of DAPT studies would be desirable to characterise further the included patient population in each of these and to be able to identify the patients who would most benefit from prolonged versus shortened DAPT and vice versa.

Limitations

This survey has a number of important limitations which should be carefully weighed when interpreting the results. Firstly, only a small percentage of invited practitioners took part in this survey. Therefore, the results are not necessarily representative of the opinion of the whole community. However, low participation rate is a common limitation of surveys in general, especially when the population targeted is that of professionals at an advanced career stage. Secondly, the use of multiple choice questions may lead to guestion bias. To reduce this effect, respondents were able to add open answers if they felt it was appropriate. In addition, respondents may have been subject to social desirability response bias: for example, this may have overestimated the percentage of those who declared weighing ischaemic and bleeding risks before selecting DAPT duration. Thirdly, the comparison of questions dispensed before and after AHA 2014 was not performed on an individual but on an aggregate basis. As such, it is not possible to evaluate if the single respondent changed his/her opinion or if a new cohort of respondents drove the change in the second part of the survey. However, in view of the relatively high number of contributors, it is likely that we have

captured real changes in opinion due to the new evidence provided. Fourthly, this survey was designed and administered before the publication of the results of the PEGASUS trial¹⁰, which explored the effects of a prolonged therapy with ticagrelor in patients with previous myocardial infarction. It is possible that the opinion of the respondents may have changed in the light of this new evidence. Finally, the focus of this survey was on duration and not on type of DAPT (i.e., based on which P2Y₁₂ inhibitor). A further EAPCI survey addressing the evidence provided by the PEGASUS study and whether the medical community believes duration of DAPT also to be dependent on type of P2Y₁₂ inhibitor is in preparation.

Conclusions

This EAPCI survey highlights considerable uncertainty within the medical community with regard to the optimal duration of DAPT after coronary stenting in the light of recently reported trial results. The medical community surveyed called for new evidence or updated guidance on how DAPT duration should be individualised for each patient.

Impact on daily practice

Against the conduct of ten dedicated randomised studies investigating various durations of dual antiplatelet therapy (DAPT) and the recent publication of the DAPT trial, which enrolled almost 9,500 patients, the optimal duration of dual antiplatelet therapy after coronary stenting remains unclear. This survey highlights uncertainties within the medical community with regard to how DAPT duration should be managed in clinical practice. A joint effort of international societies, leveraging on the contribution of each principal investigator of the available trials to provide outcomes in pre-specified patient subsets, or ideally the performance of an individual patient meta-analysis, may clarify the most suited DAPT duration for each single patient in practice in future. Providing guidance to the clinical community with respect to the individualisation of the antiplatelet therapy based on patients ischaemic and bleeding risk will be crucial to optimise benefits versus risks.

Acknowledgements

The authors would like to express their gratitude to the staff of Europa Organisation/EuroPCR for the support given during survey planning and conduct.

Conflict of interest statement

The authors have no conflicts of interest to declare.

References

1. Schömig A, Neumann FJ, Kastrati A, Schuhlen H, Blasini R, Hadamitzky M, Walter H, Zitzmann-Roth EM, Richardt G, Alt E, Schmitt C, Ulm K. A randomized comparison of antiplatelet and anticoagulant therapy after the placement of coronary-artery stents. *N Engl J Med.* 1996;334:1084-9.

- 2. Mehta SR, Yusuf S, Peters RJ, Bertrand ME, Lewis BS, Natarajan MK, Malmberg K, Rupprecht H, Zhao F, Chrolavicius S, Copland I, Fox KA; Clopidogrel in Unstable angina to prevent Recurrent Events trial (CURE) Investigators. Effects of pretreatment with clopidogrel and aspirin followed by long-term therapy in patients undergoing percutaneous coronary intervention: the PCI-CURE study. *Lancet*. 2001;358:527-33.
- 3. Windecker S, Kolh P, Alfonso F, Collet JP, Cremer J, Falk V, Filippatos G, Hamm C, Head SJ, Jüni P, Kappetein AP, Kastrati A, Knuuti J, Landmesser U, Laufer G, Neumann FJ, Richter DJ, Schauerte P, Sousa Uva M, Stefanini GG, Taggart DP, Torracca L, Valgimigli M, Wijns W, Witkowski A. 2014 ESC/EACTS Guidelines on myocardial revascularization. *EuroIntervention*. 2015;10:1024-94.
- 4. Levine GN, Bates ER, Blankenship JC, Bailey SR, Bittl JA, Cercek B, Chambers CE, Ellis SG, Guyton RA, Hollenberg SM, Khot UN, Lange RA, Mauri L, Mehran R, Moussa ID, Mukherjee D, Nallamothu BK, Ting HH. 2011 ACCF/AHA/SCAI Guideline for Percutaneous Coronary Intervention: a report of the American College of Cardiology Foundation/American Heart Association Task Force on Practice Guidelines and the Society for Cardiovascular Angiography and Interventions. *Circulation*. 2011;124:e574-651.
- 5. Valgimigli M, Park SJ, Kim HS, Park KW, Park DW, Tricoci P, Ferrante G. Benefits and risks of long-term duration of dual antiplatelet therapy after drug-eluting stenting: a meta-analysis of randomized trials. *Int J Cardiol*. 2013;168:2579-87.
- 6. Valgimigli M, Ariotti S, Costa F. Duration of dual antiplatelet therapy after drug-eluting stent implantation: will we ever reach a consensus? *Eur Heart J.* 2015 Mar 11. [Epub ahead of print].
- 7. Mauri L, Kereiakes DJ, Yeh RW, Driscoll-Shempp P, Cutlip DE, Steg PG, Normand SL, Braunwald E, Wiviott SD, Cohen DJ, Holmes DR Jr, Krucoff MW, Hermiller J, Dauerman HL, Simon DI, Kandzari DE, Garratt KN, Lee DP, Pow TK, Ver Lee P, Rinaldi MJ, Massaro JM. DAPT Study Investigators. Twelve or 30 months of dual antiplatelet therapy after drug-eluting stents. *N Engl J Med.* 2014;371:2155-66.
- 8. Schulz-Schupke S, Byrne RA, Ten Berg JM, Neumann FJ, Han Y, Adriaenssens T, Tolg R, Seyfarth M, Maeng M, Zrenner B,

- Jacobshagen C, Mudra H, von Hodenberg E, Wohrle J, Angiolillo DJ, von Merzljak B, Rifatov N, Kufner S, Morath T, Feuchtenberger A, Ibrahim T, Janssen PW, Valina C, Li Y, Desmet W, Abdel-Wahab M, Tiroch K, Hengstenberg C, Bernlochner I, Fischer M, Schunkert H, Laugwitz KL, Schomig A, Mehilli J, Kastrati A; on behalf of the Intracoronary Stenting and Antithrombotic Regimen: Safety And EFficacy of 6 Months Dual Antiplatelet Therapy After Drug-Eluting Stenting (ISAR-SAFE) trial investigators. ISAR-SAFE: a randomized, double-blind, placebo-controlled trial of 6 versus 12 months of clopidogrel therapy after drug-eluting stenting. *Eur Heart J.* 2015 Jan 23. [Epub ahead of print].
- 9. Gilard M, Barragan P, Noryani AA, Noor HA, Majwal T, Hovasse T, Castellant P, Schneeberger M, Maillard L, Bressolette E, Wojcik J, Delarche N, Blanchard D, Jouve B, Ormezzano O, Paganelli F, Levy G, Sainsous J, Carrie D, Furber A, Berland J, Darremont O, Le Breton H, Lyuycx-Bore A, Gommeaux A, Cassat C, Kermarrec A, Cazaux P, Druelles P, Dauphin R, Armengaud J, Dupouy P, Champagnac D, Ohlmann P, Endresen K, Benamer H, Kiss RG, Ungi I, Boschat J, Morice MC. 6- versus 24-month dual antiplatelet therapy after implantation of drug-eluting stents in patients nonresistant to aspirin: the randomized, multicenter ITALIC Trial. *J Am Coll Cardiol*. 2015;65:777-86.
- 10. Bonaca MP, Bhatt DL, Cohen M, Steg PG, Storey RF, Jensen EC, Magnani G, Bansilal S, Fish MP, Im K, Bengtsson O, Ophuis TO, Budaj A, Theroux P, Ruda M, Hamm C, Goto S, Spinar J, Nicolau JC, Kiss RG, Murphy SA, Wiviott SD, Held P, Braunwald E, Sabatine MS; PEGASUS-TIMI 54 Steering Committee and Investigators. Long-Term Use of Ticagrelor in Patients with Prior Myocardial Infarction. *N Engl J Med*. 2015 Mar 14. [Epub ahead of print].

Online data supplement

Online Appendix. List of respondents.

Online Table 1. Declared clinical practice of respondents concerning DAPT duration before AHA 2014.

Online Table 2. Declared clinical practice of respondents concerning DAPT duration after AHA 2014.

Online Figure 1. Geographic region of practice of the respondents.

Online data supplement

Appendix List of respondents

FIRST PART OF THE SURVEY

Aaroe J., *Denmark* Aasa M., *Sweden* Abdel-Salam A.M., *Egypt* Abdulwahab H., *Kuwait*

Accardi R., Italy

Adel A., *Belgium*Al Mowafy A., *Kuwait*Al-Najjar Y., *United Kingdom*

Alaarag A.F., Egypt Aladashvili A., Georgia Alawfi K., France

Alcazar De La Torre E., Mexico

Alejos R., Mexico

Alfonso Jimenez V., *Spain* Alhashimi H.M.M., *Netherlands*

Aljeboury A., Iraq

Almeida De Sousa J., Brazil

Almusawi A., Iraq
Alshaikha M., Egypt
Altaf S., Pakistan
Altahmody K.E.A., Egypt
Alvarez Contreras L.R., Mexico
Amarasena N., Sri Lanka
Amoroso G., Netherlands
Anderson R., United Kingdom

Andò G., Italy
Andrade J., Spain
Andreou A.Y., Cyprus
Angulo J., Mexico
Antonio T., Italy
Aprigliano G., Italy
Aquilina M., Italy
Arafa S.E.O., Qatar
Aramberry L., Argentina
Arampatzis C.A., Greece
Araujo J. J., Portugal
Asher E., Israel
Ates I., Turkey
Athanasias D., Greece

Auer J., Austria
Auffret V., France
Ayala F.J., Chile
Baba C., Romania
Baglioni P., Argentina
Bagur R., Canada
Balam-Ortiz E, Mexico
Balducelli M, Italy
Bam Pas G, Greece

Barbash I.M., Israel

Barbosa A. H. P., Brazil Barbosa R., Brazil Barnay P., France Barroso L., Brazil Basti A., Switzerland Bax M., Netherlands Bayet G., France

Beijk M.A., Netherlands Beltran R., Venezuela Berenguer Jofresa A., Spain Berroth R., Germany Berti S., Italy

Berumen Dominguez L.E., Mexico

Bhasin A., India
Bhaya M., Mauritius
Bianco M., Italy
Biasco L., Denmark
Bikicki M., Serbia
Bonarjee V.V.S., Norway

Bonechi F, Italy

Borges Santos M., Portugal
Boshev M., Macedonia
Bouferrouk A, Algeria
Bounartzidi M., Greece
Bousoula E., Greece
Brie D., Romania
Brtko M., Czech Republic
Brugaletta S., Spain
Brull D.J., United Kingdom
Buchter B, Germany
Buendia R., Philippines
Burzotta F., Italy

Buzzetti F., Italy
Bychowiec B., Poland
Cadeddu M., Italy
Campanile A., Italy
Carneiro J.G., Brazil
Carrilho-Ferreira P., Portugal
Carrillo Guevara J.E., Mexico

Carter A.J., United States

Butz T., Germany

Casal-Heredia H., *Venezuela*Castiglioni B., *Italy*Castro Fabiano L., *Brazil*Cavalcante Silva R., *Brazil*

Cavalcanti De Oliveira D., Brazil

Cavalcanti R.C., *Brazil* Cavazza C., *Italy* Centemero M.P., *Brazil*

Chabane H.K., *Italy*Chamié D., *Brazil*Chatzis D., *Greece*Chaves A.J., *Brazil*Cheng S., *China*Chinchilla H., *Honduras*

Ciabatti N., Italy

Cirillo P., *Italy*Çitaku H., *Albania*Claeys M.J., *Belgium*Clifford Cp, *United Kingdom*

Coceani M., *Italy*Cóggiola J., *Argentina*Cohen D.J., *United States*Conway D.S.G., *United Kingdom*

Cornelis K., Belgium
Coroleu S. F., Argentina
Corral J.M., Colombia
Cortese B., Italy
Coskun U., Turkey
Costa F., Italy
Costa R.A., Brazil

Coufal Z., Czech Republic

Cox S., Australia Cozma A., Romania Crean P., Ireland

Coste P., France

Crenshaw M.H., United States

Cristian U., Romania Cruz-Alvarado J.E., Mexico Cuculi F., Switzerland Cuenza L., Philippines Cyrne Carvalho H., Portugal

D'Ascenzo F., Italy
D'Urbano M., Italy
Damonte A., Argentina
Dan Florin F, Romania
Dana A., United Kingdom
Dangoisse V, Belgium
De Backer O., Denmark
De Cock D., Belgium
De Vita M., Italy
Debski A., Poland
Delgado A., Mexico

Devadathan S., *United Kingdom* Dhamrait S., *United Kingdom*

Di Lorenzo E., *Italy* Di Serafino D., *Italy* Diego-Nieto A., *Spain* Dievart F., France
Diez J.L., Spain
Dimitriadis K., Greece
Dina C., Romania
Doerner O., Germany
Donahue M., Italy
Donis J., Venezuela
Drieghe B., Belgium
Drissi M.F., Tunisia
Du Fretay H., France
Dziewierz A., Poland
Echavarría-Pinto M., Spain

Echeverria Romero R.G., Honduras

Economou F., *Greece*Eftychiou C., *Cyprus*Egdell R., *United Kingdom*El Hosieny A., *Saudi Arabia*

El Meguid K., Egypt

Elabbassi W., United Arab Emirates

Elesgerli S., Azerbaijan
Elghetany H., Saudi Arabia
Elizondo J.C., Costa Rica
Elkahlout A., Romania
Elrowiny R., Egypt
Elserafy A.S., Egypt
Emam A., Egypt
Emara A., Egypt
Emmanouil P., Greece

Emmanouil P., Greece
Ercilla J., Peru
Erglis A., Latvia
Eslam Taha E., Egypt
Esmaeil S., Egypt
Esposito G., Italy
Ettori F., Italy
Eugenio N., Brazil
Everaert B., Netherlands

Falu R., Argentina
Farag E., Egypt
Farjalla J., Brazil
Feldman L., France
Feldman M., Argentina
Felice H., Malta

Ezquerra Aguilar W., Peru

Fernandez-Nofrerias E., *Spain* Fernández-Rodríguez D., *Spain*

Ferranti F., *Italy*Ferreira Q., *Qatar*Ferrone M., *Italy*

Fleischmann C., Germany

Flessas D., *Greece*Formigli D., *Italy*Fozilov H., *Uzbekistan*Fraccaro C., *Italy*Freitas J.O., *Brazil*Fresco C., *Italy*

Fridrich V., Slovakia Furmaniuk J., Poland Gagnor A., Italy Galasso G., Italy Galeazzi G.L., Italy Galli S., Italy

Galvez Villacorta V., Peru

Gandolfo C., Italy
García E., Spain
García-Blas S., Spain
Garducci S., Italy
Garg S., United Kingdom

Garro N., *Italy* Gatto L., *Italy*

Georgiou M.G., Cyprus
Ghanem I., Egypt
Ghose T., India
Giacchi G., Italy
Giang P.T., Viet Nam
Giesler T., Germany
Giovino M., Italy
Girardi P., Italy
Girardi P., Italy
Girasis C., Greece
Giunio L., Croatia
Giustino G., United States
Glatthor C., Germany
Glogar H.D., Austria

Golledge P., United Kingdom Gomez Moreno J., Argentina Gómez Recio M., Spain Gommeaux A., France Grantalis G., Greece Greco F., Italy

Grundeken M.J., *Netherlands*Grunert S., *Germany*Guðmundsdóttir I., *Iceland*Guenoun M., *France*

Guerios E., Brazil

Gupta R., United Arab Emirates

Gupta S., *India* Gutièrrez C., *Mexico* Hafeez I., *India* Halvorsen S., *Norway*

Hamed Hussein G.A., Saudi Arabia

Hammoudeh A., *Jordan* Hansen P.R., *Denmark* Harb S., *Austria* Hawas J.M., *Iraq*

Hayrapetyan H., Armenia
Heintzen M.P., Germany
Hengstenberg C., Germany
Herity N., United Kingdom
Hernandez F., Spain
Heyse A., Belgium
Hicham D., Lebanon

Hildick-Smith D., United Kingdom

Hill J., *United Kingdom* Hillani A., *France* Hiltrop N., *Belgium* Hiramori A., *Japan*

Hobson A.R., *United Kingdom* Homan D.J., *United States*

Hooda A., *India* Ielasi A., *Italy* Ierna S., *Italy*

Iftikhar A.K., Pakistan

Ilic I., Serbia
Imai Y., Japan
Imperadore F., Italy
Indolfi C., Italy
Iorga V., Romania
Ipek E., Turkey
Ito S., Japan
Iacksch R. German

Jacksch R., Germany Jae-Sik J., South Korea James S., Sweden Jamshidi P., Switzerland

Jerbi J., Tunisia

Jimenez Quevedo P., *Spain* Jimenez-Navarro M., *Spain* Jiménez-Santos M., *Mexico*

Jin Q.H., *China* Joksas V., *Lithuania* Jovic D., *Serbia*

Junejo S., United Kingdom

Kallel R., Tunisia
Kamal A., Egypt
Kamiya H., Japan
Kannan D., India
Kantaria M., Georgia
Kapetanopoulos A., Greece
Kara Ali B., Lebanon
Karjalainen P.P., Finland

Karthikeyan V.J., United Kingdom

Kato R., Japan Katsikis A., Greece Kefer J., Belgium Keta D., Germany Ketteler T., Germany Khan M., United Kingdom

Kharlamov A., Russian Federation

Kinani A., *Iraq* Kinani T., *Iraq*

Kinnaird T., United Kingdom

Kislo A., Poland Kiviniemi T., Finland Kleiban A., Argentina Kluck B., United States Kocayigit I., Turkey Kokis A., Canada Komiyama N., *Japan*Konstantinos L., *Greece*Kordalis A., *Greece*Kozak M., *United States*Krecki R., *Poland*

Kristensen S.D., Denmark Krizanic F., Germany Krsticevic L., Argentina Kuex H., Germany

Kukreja N., *United Kingdom* Kulić M., *Bosnia and Herzegovina* Kulikovskikh Y.V., *Russian Federation*

Kulkarni P., *India* Kumar N., *Netherlands* Kumar Soni A., *India*

Kuzmenko E., Russian Federation

L'Allier P.L., Canada Langner O., Germany

Lapin O., Russian Federation

Lauer B., *Germany* Leclercq F., *France*

Leibundgut G., Switzerland

León Aliz E., Cuba Leon C., Venezuela Leon K., Egypt Leoncini M., Italy Leone A.M., Italy Leroux L., France Lesiak M., Poland Letilovic T., Croatia Lev E., Israel

Linares Vicente J.A., *Spain* Lindsay S., *United Kingdom*

Loh P.H., Singapore Loncar G., Serbia Loo B., Ireland Lopez M.B., Mexico Lopez-Cuellar J., Mexico

Lozano I., *Spain* Luigia P., *Italy* Lunde K., *Norway* Lyczywek M., *Poland*

Macdougall D., United Kingdom

Mafrici A., Italy
Magni V., Italy
Magro M., Netherlands
Mainar V., Spain
Makarović Z., Croatia
Malik N., United Kingdom
Maly M., Czech Republic
Mansour S., Canada
Marenco R.E., Honduras

Marinho G.E., *Brazil* Marino R.L., *Brazil* Marinucci L., *Italy* Martins H., *Brazil*

Martins J., United Kingdom
Mashayekhi K., Germany
Masood A., Pakistan
Maurer E., Austria
Mavrogianni A.D., Greece
Mazurek T., Poland
Medina A., Mexico
Mehilli J., Germany
Mellwig K.P., Germany
Mendez M., Chile
Mendiz O.A., Argentina
Meneses A., Mexico
Mercado L.A., Bolivia
Mereuta A., Romania

Mezzapelle G., Italy

Milanovic N., Bosnia and Herzegovina

Mohamed S.M., Egypt
Mohanad A., Egypt
Mohanty A., India
Moorthy N., India
Morales F.J., Spain
More R., United Kingdom
Moreno Samos J.C., Spain
Moreno-Martínez F.L., Spain

Moscato F., *Italy* Mossmann M., *Brazil* Mrevlje B., *Germany*

Müller-Eichelberg A., Germany

Muraglia S., Italy
Musumeci G., Italy
Nadir Khan M., Pakistan
Najim S., United Kingdom
Nakamura S., Japan
Nakao F., Japan
Näveri H., Finland
Negus B., United States

Nerla R., *Italy* Nguyen H.T., *United States* Niess G.S., *United States* Nikas D.N., *Greece* Niroomand F., *Germany*

Niroomand F., Germany
Niva J., Finland
Nogueira J.W., Brazil
Nombela-Franco L., Spain
Notrica M., Argentina
Nouri B., Tunisia
Nugue O., France
Nunes G.L., Brazil
Ober M., Romania
Ochoa J., Colombia
Oh J.H., South Korea

Ojeda S., Spain

Oktay Tureli H., Turkey

Olowe Y., United States
Oluseun A., United States
Opolski G., Poland
Ornelas C.E., Brazil
Otasevic P., Serbia
Ozturk A., Turkey
Padilla F., Mexico
Pagny J.Y., France
Paolantonio D., Argentina
Papaioannou G.I., Greece

Parodi G., Italy Patil S.N., India Pavei A., Italy Pavìa A., Mexico

Pell A., *United Kingdom*Percoco G.F., *Italy*Pernasetti L.V., *Spain*Pescoller F., *Italy*

Pavlidis A., United Kingdom

Petropoulakis P., *Greece*Piatti L., *Italy*Picardi E., *Italy*Pieroni D.M., *Argentina*Pina J., *United States*Pinheiro L.F., *Brazil*

Pinheiro L.F., Brazil
Pinto F.J., Portugal
Pipa J.L., Portugal
Piroth Z., Hungary
Pisano F., Italy
Podbregar M., Slovenia
Polak G., Poland

Polimeni A., *Italy*Postadzhiyan A., *Bulgaria*Postu M., *Romania*Poulimenos L.E., *Greece*Pow Chon Long F., *Ecuador*

Poyet R., France
Pradhan Ak, India
Predescu L.M., Romania
Prida X.E., United States
Prof. Aly Saad, Egypt
Prog R., Germany

Pulikal D.G.A, United Kingdom

Qiangzhong P.I., China
Radu M.D., Denmark
Rajendran D., India
Ram Anil Raj M.R., India
Ramazzotti V., Italy
Rapacciuolo A., Italy
Ratib K., United Kingdom
Raungaard B., Denmark
Raviola E., Italy

Reppas E., *Greece* Reyes J.A., *Dominican Republic*

Rezek M., Czech Republic

Riess G.J., Germany Rifaie O., Egypt Rigattieri S., Italy Rissanen T., Finland Ristic A.D., Serbia Rittger H., Germany Roberts J., United States

Rodríguez Saavedra A., Argentina

Roik M., Poland Roshan Rao K, India

Routledge H., United Kingdom

Rubboli A., Italy Rudolph T., Germany Rudzitis A., Latvia Ruiters Aw, Netherlands Ruiz Ros J.A., Spain Ruiz-García J., Spain Ruiz-Nodar J.M., Spain

Sabate M., Spain Sabnis G., India Sabouret P., France Sacra C., Italy

Saghatelyan M., Armenia

Sahin M., Turkey Said S., Netherlands Salachas A., Greece Salas Llamas J.P., Mexico Salih A., Saudi Arabia Sanchez O.D., United States Sánchez-Gila J., Spain Sanchez-Perez I., Spain

Santarelli A., Italy Sardovski, Bulgaria Sarenac D., Serbia Sarma J., United Kingdom

Sarno G., Sweden Savonitto S., Italy

Savied Abdullah A., Ireland

Schäfer A., Germany Scherillo M., Italy Schneider H., Germany Schühlen H., Germany Sciahbasi A., Italy Seca L., Portugal Sedlon P., Czech Republic Semenka J., Czech Republic

Serra L.A., Spain Sesana M., Italy

Sethi A., United Kingdom Sgueglia G.A., Italy Shaheen S., Egypt

Shahri H., Iran Sheiban I., Italy Shyu K.G., Taiwan Silva C.E., Brazil Sionis D., Greece Siqueira D.A., Brazil Siqueira M.J., Brazil Smits P., Netherlands Sobhy M., Egypt Sokolov M., Ukraine Soliman S., Egypt Somani A.N., India Sridhar G., Malaysia Stakos D., Greece

Šťásek J., Czech Republic Stefanini G., Switzerland Steigen T.K., Norway Stewart, New Zealand Stipal R., Czech Republic Stochino M.L., Italy Stoel M.G., Netherlands Stoyanov N., Bulgaria Subla R.M., United States Suliman A., Sudan

Summaria F., Italy Syarif R., Indonesia Syed A.A., United States Tanaka Y., Japan

Tashani A., Libya Tauzin S., France Tawade N., India Tawfik M., Egypt Tayeh O., Egypt

Terzic I., Bosnia Herzegovina

Testa L., Italy Thevan B., Bahrain Thiam M., Senegal Tiecco F., Italy Tierala I., Finland Tilea I., Romania Tilsted H. H., Denmark Tomasik A.R., Poland Tonev I., Bulgaria Torres Bosco A., Spain Tousek P., Czech Republic Townend J., United Kingdom Tran Ngoc T., Viet Nam Triantafyllou K., Greece Tsigkas G., Greece Tsioufis C., Greece Turri M., Italy

Tyligadis G., Greece

Ugo F., Italy

Ultramari F.T., Brazil Urban P. Switzerland Uren N., United Kingdom Uretsky B.F., *United States* Uribe C.E., Colombia Usman B., Kazakhstan

Valadez Molina F., Mexico

Van Houwelingen K.G., Netherlands

Vandormael M., United States Varvarovsky I., Czech Republic

Vassilis V., Greece Velasquez D., Colombia Verdoia M., Italy Vermeersch P., Belaium Vidal-Perez R., Spain Vinesh J., India Violini R., Italy Vista J.H., Mexico Vogt F., Germany Vogt M., Germany Vokac D., Slovenia Vom Dahl J., Germany Vranckx P., Belgium Wahab A., India Wang R., Brazil

Wang T.D., Taiwan Wani S., India Weisz S.H., Italy

Werner G.S., Germany

Wilkinson J.R., United Kingdom

Wolf A., Germany Youssef A., Egypt Yumoto K., Japan Zaderenko N., Argentina Zaghloul Darwish A., Egypt

Zahn R., Germany

Zaro T., Italy Zavalloni D., Italy Zbinden R., Switzerland Zekanovic D., Croatia Zhang B., China Zhang C., China Zhang Y.J., China Zhonghan N., China Zingarelli A., Italy Zueco J., Spain Zuhairy H., Ireland

SECOND PART OF THE SURVEY

Aaroe J., *Denmark*Abbate A., *United States*Abdel Hamid M., *Egypt*Abdelmegid M.A.F., *Egypt*Acuña-Valerio J., *Mexico*Adriaenssens T., *Belgium*Agostoni P., *Netherlands*

Aikot H., India Alameda M., Spain Alcaraz H., Mexico Almendro-Delia M., Spain Altug Cakmak H., Turkey Amir A., United Kingdom Amoroso G., Netherlands

Andò G., *Italy*Andrade J., *Spain*Arampatzis C.A., *Greece*Arjomand A., *Australia*Assomull R., *United Kingdom*

Atalar E., *Turkey*Auer J., *Austria*Auffret V., *France*Avramides D., *Greece*Aytek Şimşek M., *Turkey*Aznaouridis K., *United Kingdom*

Azpeitia Y., *Mexico*Baglioni P., *Spain*Barnabas C., *South Africa*Barsness G.W., *United States*

Bartorelli A.L., Italy
Basoglu A., Belgium
Bayet G., France
Benezet J., Spain
Benincasa S., Italy
Berland J., France
Berrocal D.H., Argentina
Berroth R., Germany
Bett N., Australia
Bhaya M., Mauritius
Bianco M., Italy
Boskovic S., Serbia

Brtko M., Czech Republic
Brull D.J., United Kingdom
Buchter B., Germany
Caporale R., Italy
Caprotta F., Argentina
Carrabba N., Italy
Carrilho-Ferreira P., Portugal

Brandão V., Portugal

Carrilho-Ferreira P., *Portugal* Casal-Heredia H., *Venezuela*

Cazaux P., France Chaves A.J., Brazil Cheniti G., Tunisia

Chinchilla Calix H., *Honduras* Chung W.Y., *South Korea* Cicco N., *Germany* Cicco N.A., Germany Cieza T., Canada

Clapp B., United Kingdom

Coceani M., *Italy* Commeau P., *France*

Conway D., United Kingdom

Cortese B., Italy
Cuellar C., Colombia
D'Urbano M., Italy
Damonte A., Argentina
De Backer O., Denmark
De Benedictis M., Italy

De La Torre Hernandez J.M., Spain

De Vroey F., Belgium Degertekin M., Turkey Di Lorenzo E., Italy Diez J.L., Spain Dina C., Romania Eberli F.R., Switzerland Echavarria-Pinto M., Spain Eggebrecht H., Germany Ekicibasi E., Turkey Elmaraghi M., Egypt Előd P., Hungary Ercilla J., Peru Ergene A.O., Turkey Ezquerra Aguilar W., Peru Fadlalla V.F., Egypt Farah M.A., Argentina

Fernández-Rodríguez D., Spain
Ferro A., Italy
Fischer D., Germany
Floré V., Belgium
Foley D.P., Ireland
Formigli D., Italy
Fresco C., Italy
Furmaniuk J., Poland
Gafoor S., Germany
Gallo S., Paraguay
Garg S., United Kingdom
Gaspardone A., Italy
Gavrilescu D., Romania
Gentiletti A., Argentina
Giacchi G., Spain

Fernandez Viña R., Argentina

Glogar H.D., Austria Gomez Moreno J.O., Argentina Gomez Recio M., Spain Gommeaux A., France

Gonzalez Pacheco I., Mexico

Gonzalo N., *Spain* Grajek S., *Poland* Greco F., *Italy*

Gilard M., France

Giovannelli F., *Italy*

Gurgel De Medeiros J.P., Brazil

Haine S., Belgium
Hakim D., United States
Hakim Vista J.J., Mexico
Hallani H., Australia
Hamid M., Sweden
Hansen P.R., Denmark
Heintzen M.P., Germany
Helft G., France

Heppell R.M., *United Kingdom* Hernández-Enríquez M., *Spain* Hlinomaz O., *Czech Republic* Ho Choo E., *South Korea*

Huqi A., Italy

Hurtado E.O., *Colombia* Iakovou I., *Greece* Ielasi A., *Italy* Imperadore F., *Italy*

Iosseliani D., Russian Federation

Ipek E., *Turkey*Jacksch R., *Germany*Janssens L., *Belgium*Jean M., *France*Jensen J.K., *Denmark*Jensen, J., *Sweden*Jesudason P., *Malaysia*Jimenez Diaz V.A., *Spain*

Karchevsky D., Russian Federation Karpovskii A., Russian Federation

Kereiakes D., United States
Kersanova N.C., Chile
Kesavan S., United Kingdom
Ketteler T., Germany
Khaled H., Egypt
Khalil S.A, Morocco
Khan M., United Kingdom

Katsimagklis G., Greece

Kharlamov A., Russian Federation Kiatchoosakun S., Thailand Kim K.S., South Korea Kinnaird T., United Kingdom

Kirma C., Turkey
Kleiban A., Argentina
Koltowski L., Poland
Konteva M., Bulgaria
Kozinski L., Poland
Kuehn C.R., Germany
Kukreja N., United Kingdom
Kulić M., Bosnia and Herzegovina

Kumar S., *United States* Kyriakakis C.G., *South Africa*

Laanmets P., *Estonia* Labrunie A., *Brazil*

Ladwiniec A., United Kingdom

Lai G., *Italy*Laine M., *France*Latib A., *Italy*

Lattuca B., France Lauer B., Germany

Lazarevic A.M., Bosnia and Herzegovina

Lee K.S., United States Legrand V., Belgium Leiva G., Argentina Leoncini M., Italy Leoncini M., Italy Lester N., South Africa Letilovic T., Croatia Levchyshyna O., Ukraine Linares Vicente J.A., Spain

Livia G., Spain

Londero H.F., Argentina Luha O., Austria Lunde K.. Norway

Lupi A., Italy Lupkovics G., Hungary

Maaliki S., United States Macdougall D., United Kingdom

Maeng M., Denmark

Mahr N.C., United States Mansour S., Canada Mantyla P., Finland Mariano E., Italy Marsit N., Tunisia Martins H.C., Brazil

Mcdonough T.J., United States

Medda M., Italy Mejia Viana S., Spain Mendiz O.A., Argentina Merigo Azpir C.A., Mexico

Mezzapelle G., Italy

Milanovic N., Bosnia and Herzegovina

Mitreski S., Macedonia More R., United Kingdom Moreno R., Spain

Moreu J., Spain Moscato F., Italy Muehler M., Germany Muir D., United Kingdom

Munoz Molina R., Guatemala

Musilli N., Italy Myć J., Poland Nadra I., Canada

Nagy C.D., United States Narayanan A., United States Neugebauer P., Slovakia Nguyen M, Canada Nick H., Belgium Nicolino A., Italy Obradovic S.D., Serbia Padilla F., Mexico Paizis I., Greece

Panagiotis P., Greece Park S.D., South Korea Park S.J., South Korea

Pasquetto G., Italy Patel D., United Kingdom Paunovic D., Belgium

Pavìa A., Mexico Pedon L., Italy

Pereira Machado F., Portugal Pershukov H., Russian Federation

Petrou E., Greece Piatti L., Italy Pinheiro L.F., Brazil Pinton F.A., Brazil Pisano F., Italy Polak G., Poland Poyet R., France Preti G., Italy Prog R., Germany

Puri R., Canada Pyxaras S.A., Germany Quintanilla J., Mexico Ramazzotti V., Italy Raviola E., Italy Rhouati A., Algeria

Ribeiro De Oliveira I., Brazil

Rigattieri S., Italy Rissanen T., Finland Rivetti L., Italy

Rodriguez A.E., Argentina Rotevatn S., Norway

Routledge H., United Kingdom

Rubartelli P., Italy Rubboli A., Italy Ruiz-García J., Spain Saad A., Egypt Sabate M., Spain Sabouret P., France Sachdeva R., United States Said S., Netherlands

Salachas A.J., Greece Sanchez-Perez H., Spain Sangiorgi G., Italy Santarelli A., Italy Santoro G.M., Italy Saporito F., Italy Sarenac D., Serbia Savonitto S., Italy Scappaticci M., Italy Schmermund A., Germany Schmidt J.E., United States Schmitz T., Germany

Schneider H., Germany Schneider T.I., Germany Schuchlenz H., Austria

Schühlen H., Germany Sepúlveda Varela P., Chile

Sesana M., Italy

Sethi A., United Kingdom Shaw E., Australia

Silva C.E.F., Brazil Silva Marques J., Portugal

Sionis D., Greece Skalidis E., Greece Slhessarenko J., Brazil Spauldinge., France Stakos D., Greece Stankovic G., Serbia Stasek J., Czech Republic

Stefanini G.G., Italy Suwannasom P., Thailand Synetos A., Greece Szuster E., Brazil

Taha S., Egypt Tavano D., Italy Tebet M., Brazil Thury A., Hungary Tilsted H.H., Denmark Tomasik A., Poland Toutouzas K., Greece Triantafyllis A.S., Greece Tsikaderis D., Greece Tumscitz C., Italy Turri M., Italy Tyligadis G., Greece Tzanogiorgis I., Greece

Udovichenko A., Russian Federation

Ulrike N., Austria Unikas R., Lithuania Uren N., United Kingdom Uretsky B.F., United States Valerio M.G., United States Van Mieghem C., Belgium Vandendriessche T., Belaium Vavlukis M., Macedonia Vidal-Perez R., Spain Vigna C., Italy

Vilar J.V., Spain Vizzari G., Italy Vogt F., Germany Voudris V., Greece Wafa S., Egypt

Wagner D.R., Luxembourg Webster M., New Zealand Wichter T., Germany Wiedemann S., Germany Williams P.D., United Kingdom Woody W., United States Yding A., United Kingdom Zachow G., Germany Zaderenko N., Argentina Zaghloul Darwish A.M., Egypt Zbinden R., Switzerland

Zhang Y.J., China Zingarelli A., Italy

Online Table 1. Declared clinical practice of respondents concerning DAPT duration before AHA 2014.

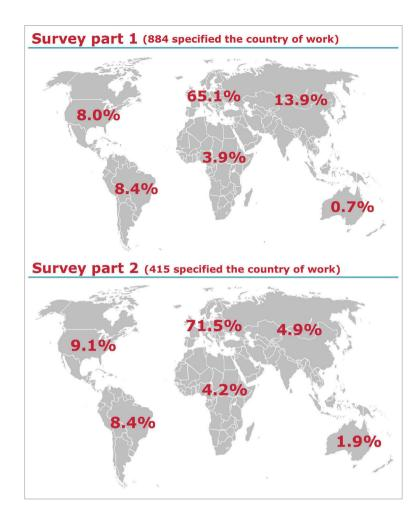
		Response percent	Response count
For how long do you generally prescribe DAPT after DES (Answered question 1,134 - skipped question 0)	implantation in patients not requiring oral anticoagulation?		
For more than 12 months in all patients		10.3%	117
For 12 months in all patients		53.2%	603
For 6 months in all patients		2.7%	31
For 6 months in stable patients for 12 months in	ACS patients	23.5%	267
It varies from patient to patient		10.2%	116
Do you weigh ischaemic and/or bleeding risk in prescril (Answered question 1,134 - skipped question 0)	oing DAPT duration to your patients not requiring oral anticoag	ulation?	
No, never, I always prescribe a fixed DAPT durat	ion upfront and try to stick to it in all my patients	11.2%	127
Yes, I take into consideration the ischaemic risk		3.5%	40
Yes, I take into consideration the bleeding risk		11.1%	126
Yes, I take into consideration both ischaemic and	d bleeding risk	74.2%	841
Do you think that the occurrence of a minor actionable of relevant bleeding and as such should it trigger shortening (Answered question 961 - skipped question 173)	or non-actionable bleeding while on DAPT identifies patients a ng of DAPT?	t high risk for DAI	PT-related mor
No, I generally try to stick to the original DAPT p of therapy	rescription even if minor bleeds occur during the course	63.6%	611
Yes, the occurrence of nuisance or minor bleedir major bleeding events and I try to shorten DAPT	ng while the patient is on DAPT is a predictor of future duration as much as possible in these patients.	36.4%	350
Do you think that the stent thrombosis risk is significant (Answered question 961 - skipped question 173)	ly lower with newer-generation stents as compared with early-	generation DES?	
Yes, first-generation DES require longer DAPT th	an newer-generation DES	611	899
No, all DES are alike		6.5%	62
Do you think that vulnerability to short DAPT duration va (Answered question 961 - skipped question 173)	ries from stent to stent within newer-generation stent platform	s?	
Yes, I think duration of DAPT should strictly be stent-specific as thrombogenicity varies from stent to stent.		30.5%	293
No, all newer-generation DES are alike		14.7%	191
There is insufficient data to draw meaningful con	nclusions about this matter	54.8%	527
	safer the stent, the shorter DAPT can last after its implantation (6 months or less) or very short (3 months or less) DAPT durat		llowing DES o
Ourable polymer newer-generation DES	Safe with 3-month DAPT or less	9.2%	88
	Safe with 6-month DAPT or less	54.5%	519
	Insufficient data	17.3%	165
	Not safe with short DAPT	18.9%	180
Biodegradable polymer newer-generation DES	Safe with 3-month DAPT or less	15.9%	152
	Safe with 6-month DAPT or less	52.1%	498
	Insufficient data	26.1%	250
	Not safe with short DAPT	5.8%	56
No polymer newer-generation DES	Safe with 3-month DAPT or less	15.6%	148
	Safe with 6-month DAPT or less	33.9%	322
	Insufficient data	42.3%	402
	Not safe with short DAPT	8.2%	78
Bioresorbable everolimus-eluting Vascular Scaffold	Safe with 3-month DAPT or less	9.5%	91
Sioresorbable everoillius-eluting vascular Scalloid			185
bioresorbable everoilinus-eluting vascular scalloid	Safe with 6-month DAPT or less	19.4%	100
bioresorbable everoillius-eluting vascular Scalloid	Safe with 6-month DAPT or less Insufficient data	19.4% 46.2%	440

Online Table 1. Declared clinical practice of respondents concerning DAPT duration before AHA 2014. (continued)

	Response percent	Response count
Oo you think prolonged DAPT is beneficial for the prevention of ischaemic events, which are not stent-related? (Answered question 961 - skipped question 173)		
Yes, DAPT protects from any coronary ischaemic both stent and not-stent related	64.5%	620
No, DAPT is only beneficial for the prevention of stent-related events	35.5%	341
How do you manage a patient who is at very high risk for bleeding requiring coronary stent implantation? (Answered question 946 - skipped question 188)		
I preferentially implant a BMS and go for a 30-day DAPT regimen	60.9%	576
I preferentially implant a newer-generation DES and go for 3-month DAPT and continue with aspirin monotherapy	18.8%	178
I preferentially implant a newer-generation DES and go for 6-month DAPT and continue with aspirin monotherapy	7.1%	67
I preferentially implant a newer-generation DES and go for 1-month DAPT and continue with $P2Y_{12}$ inhibitor monotherapy	5.8%	55
I preferentially implant a newer-generation DES and go for 1-month DAPT and continue with aspirin monotherapy	4.7%	44
I preferentially implant a newer-generation DES and go for P2Y ₁₂ inhibitor monotherapy without aspirin	2.7%	26
What are your expectations regarding the DAPT trial, which will be presented at the upcoming AHA? (Answered question 908 - skipped question 226)		
This study will fail to show the superiority of 30-month DAPT regimen as compared to 12-month therapy duration and I expect a clear excess of clinically significant bleeding liability.	43.7%	397
This study will fail to show the superiority of 30-month DAPT regimen as compared to 12-month therapy duration but I expect no or a clinically acceptable excess of bleeding	28.9%	262
This study will show the superiority of 30-month DAPT regimen as compared to 12-month therapy duration with a trade-off in bleeding	17.6%	160
This study will show the superiority of 30-month DAPT regimen as compared to 12-month therapy duration with no risk of bleeding	9.8%	89
What are your expectations regarding the ISAR-SAFE trial, which will be presented at the upcoming AHA? (Answered question 908 - skipped question 226)		
This study will show the non-inferiority of a 6-month DAPT duration versus 12-month therapy with an excess of bleeding in the 12-month therapy arm and no ischaemic risk in the 6-month arm	57.7%	524
This study will show the non-inferiority of a 6-month DAPT duration versus 12-month therapy with an excess of bleeding in the 12-month therapy arm but a slight increase in the ischaemic risk in the 6-month arm		248
This study will not show the non-inferiority of 6-month DAPT duration versus 12-month therapy due to a frank ischaemic risk in the 6-month DAPT arm which is not compensated by the bleeding events in the 12-month arm.	7.8%	71
This study will not show the non-inferiority of 6-month DAPT duration versus 12-month therapy due to a frank ischaemic risk in the 6-month DAPT arm and no bleeding difference as compared to 12-month therapy duration.	7.2%	65

Online Table 2. Declared clinical practice of respondents concerning DAPT duration after AHA 2014.

	Response percent	Response count
After the results of DAPT, ISAR SAFE and ITALIC/+, the duration of DAPT should (as compared to current practice/recor (Answered question 432 – skipped question 110)	nmendations)?	
Be prolonged in all patients	3.0%	13
Be shortened in all patients	3.7%	16
Be prolonged in selected patients	14.8%	64
Be shortened in selected patients	7.9%	34
Be prolonged in selected patients AND be shortened in selected patients	58.1%	251
Unchanged	12.5%	54
Which proportion of patients according to your interpretation of the data and your personal experience should be consbeyond one year? (Answered question 432 – skipped question 110)	idered for DAPT (duration well
None	6.7%	29
A limited proportion up to 10%	40.5%	175
A limited proportion from 10% to 30%	34.3%	148
A proportion from 30% to 50%	9.5%	41
A proportion from 50% to 70%	5.6%	24
A proportion greater than 70%	3.5%	15
Should the guidelines change after DAPT, ISAR SAFE and ITALIC/+, with respect to duration of DAPT? (Answered question 432 – skipped question 110)		
No, they should not change	39.4%	170
Yes, they should change	40.0%	173
I do not know	20.6%	89
How should the guidelines change after DAPT, ISAR SAFE and ITALIC/+, with respect to duration of DAPT? (Answered question 168 – skipped question 374)		
Guidelines should more proactively recommend a longer DAPT regimen than current recommendations	12.5%	21
Guidelines should more proactively recommend a shorter DAPT regimen than current recommendations	15.5%	26
Guidelines should more proactively recommend a longer DAPT regimen than current recommendations in selected patients AND a shorter DAPT regimen than current	72.0%	121
How do you think the field on DAPT duration should move forward? (Multiple answers allowed) (Answered question 419 – skipped question 123)		
New randomised controlled trials with bigger sample size	20.3%	85
New randomised controlled trials testing a truly individualised duration of therapy based on bleeding risk at the time of inclusion	17.2%	72
New randomised controlled trials testing a truly individualised duration of therapy based on ischaemic risk at the time of inclusion		56
New randomised controlled trials testing a truly individualised duration of therapy based on bleeding AND ischaemic risk at the time of inclusion		229
New randomised controlled trials testing the interruption of aspirin and the continuation of P2Y12 inhibitor as compared to conventional DAPT	35.6%	149
A consensus statement is needed which should provide guidance to physicians based on the evidence so far generated	34.8%	146
I do not know	3.6%	15
Other	2.6%	11



Online Figure 1. Geographic region of practice of the respondents.